UNIVERSITY OF TWENTE.

MASTER THESIS

Supervised Text Classification of Medical Triage Reports

Author: Jurgen Kleverwal, BSc Supervisors: Dr. ir. Dolf Trieschnigg Dr. Pim van den Broek Bram Kievit, MSc Michiel Hakvoort, BSc

A thesis submitted in fulfillment of the requirements for the degree of Master of Science

 $in \ the$

Formal Methods and Tools Group Faculty of Electrical Engineering, Mathematics and Computer Science University of Twente The Netherlands

April 2015

Abstract

Topicus Zorg has developed a system to help triage officers at the emergency department perform a triage. This system uses keyword scanning for text classification; an entered description of medical symptoms is categorized in one or more presenting complaints. This way of classification has its limitations. Only keywords are recognized, which makes that some information is ignored. Also sometimes more than two presenting complaints are used as category for one text, although almost always one presenting complaint is sufficient.

In this thesis the characteristics of medical texts are discussed. 10 characteristics of medical texts were found, only three of these characteristics were highly represented in the used data collection. These three characteristics are telegraphic style (no complete sentences), shorthand text (abbreviations, acronyms and local dialectal shorthand phrases) and negation (negated words or phrases, like 'no pain on chest'). Also some commonly used supervised text classification methods are reviewed; k Nearest Neighbors, Support Vector Machines and Naive Bayes. One text classification method is chosen (k Nearest Neighbors, kNN) and five parameters are defined for modification of this text classification method. These parameters focus on query construction, number of nearest neighbors, scoring and ranking. Some implementations of these parameters are chosen to be tested. The current triage system of Topicus Zorg is then compared to the implementation of kNN and the parameters using an F-measure. A similar score is obtained for both systems, the triage system and the implementation of kNN using parameters.

Dankwoord

Allereerst wil ik Dolf Trieschnigg bedanken voor de begeleiding gedurende dit afstudeerproject en voor het mij wegwijs maken in het veld van de tekstclassificatie. Ook wil ik Pim van den Broek bedanken voor het zijn van mijn tweede begeleider en Christoph Bockisch voor het begeleiden van de opstartfase van dit afstudeerproject. Van Topicus Zorg wil ik Bram Kievit en Michiel Hakvoort bedanken voor de begeleiding en ondersteuning vanuit het bedrijf. Daarnaast wil ik Rob Lichtveld van de Regionale Ambulance Voorziening Utrecht (RAVU) bedanken voor het beschikbaar maken van de historische triage data. Als laatste wil ik mijn ouders, Tinus en Irma, en zus, Carlijn, bedanken voor het tonen van interesse in mijn afstudeerproject ook al was mijn uitleg niet altijd even duidelijk.

Contents

Α	bstra	lct		i
D	ankw	voord		ii
C	onter	nts		iii
A	bbre	viation	1S	v
1	Intr	oduct	ion	1
	1.1	Triage		
	1.2	Auton	natic text classification	. 3
	1.3	Proble	em statement	. 4
	1.4	Resea	rch Questions	. 5
	1.5	Resea	rch Method	. 5
		1.5.1	Method	
		1.5.2	Overview	. 6
2	Bac	kgrou	nd	7
	2.1	Inform	nation retrieval	. 7
	2.2	Natur	al Language Processing	. 9
		2.2.1	Morphological and lexical analysis	. 10
		2.2.2	Syntactic analysis	. 11
		2.2.3	Semantic analysis	. 11
		2.2.4	Discourse integration and pragmatic analysis	. 11
	2.3	Text o	classification	. 12
		2.3.1	General	. 12
		2.3.2	Evaluation of text classification	
		2.3.3	k Nearest Neighbors	
		2.3.4	Support Vector Machines	. 15
		2.3.5	Naive Bayes	. 16
		2.3.6	Comparison	. 16
	2.4	Relate	ed work	. 17
		2.4.1	Characteristics of medical texts	. 17
		2.4.2	Medical text classification	. 18
3	Cur	rent F	Practice	20
	3.1	Curre	nt System	

	3.2	Datase	et analysis		. 22
	3.3	System	$n analysis \ldots \ldots$. 23
4	Soft	ware S	System		2 5
	4.1	Concep	pt		. 25
	4.2	Model			. 26
	4.3	Param	neter selection		. 27
		4.3.1	Query construction method		. 27
		4.3.2	Nearest neighbors		. 28
		4.3.3	Scoring method		. 28
		4.3.4	Top		. 29
		4.3.5	Complaint coverage		. 29
	4.4	Implen	mentation		. 30
5	Exp	erimer	ntal Design		33
	5.1		ation metrics		. 33
	5.2	Data c	collection		. 34
	5.3		od		
6	Res	ults an	nd Analysis		36
	6.1				
		6.1.1	Query construction & Nearest neighbors		
		6.1.2	Top & Scoring method \ldots		
		6.1.3	Complaint Coverage		
	6.2		sis		
		6.2.1	Best combination		
		6.2.2	Comparison		
7	Cor	nclusior	n		49
•	7.1		rch answers		
		7.1.1	Characteristics of medical texts		
		7.1.2	Limitations of keyword scanning		
		7.1.3	Classification methods		
		7.1.4	Variant of classification method		
		7.1.4 7.1.5	Best classification method		
	7.2		e work		
			· · · · · · · · · · · · · · · · · · ·	•	~ ~ ~ ~

Bibliography

iv

Abbreviations

CDSS	Clinical	$\mathbf{D}\text{ecision}$	S upport	\mathbf{S} ystem
------	----------	----------------------------	-----------------	--------------------

- IR Information Retrieval
- kNN k Nearest Neighbors
- NB Naive Bayes
- NLP Natural Language Processing
- **NTS** Nederlandse Triage Standaard (Dutch Triage Standard)
- **SVM** Support Vector Machines
- $\mathbf{TTM} \quad \mathbf{T} opicus \ \mathbf{T} riage \ \mathbf{M} odule$

Chapter 1

Introduction

Topicus Zorg builds software for the healthcare domain. One of their software products is a triage system. A triage is the process of determining the urgency of the request for help of a patient. The triage system helps specialized triage officers at the emergency call center to perform triages. Short unstructured texts that describe the complaints of reporting patients are written down in this system. Currently this system is based on *keyword scanning*. Predefined keywords are linked to *presenting complaints*. Presenting complaints are common complaint categories (e.g. headache or leg pain). The presenting complaints are used as input for standardized questions, to help the triage officer perform the triage. By scanning for exact words or phrases the text is linked to presenting complaints. For example, when the unstructured text is 'person did hurt his leg by walking into a lampost', the presenting complaints 'limb trauma' (symptoms raised after an accident) and 'leg pain' (symptoms that came spontaneously or became worse over a longer period of time) are shown because the keyword 'leg' was recognized and the presenting complaints were linked to this keyword. All other words in the unstructured text are not keywords and are therefore ignored by the triage system.

Keyword scanning is a variant of automatic text classification. However, keyword scanning has its limitations. The largest limitation is that not all words of the unstructured text are used, since only keywords are recognized. This makes that important information could be missed. For example, the words 'walking' and 'lamppost' in the previous example could be used as indicators for the presenting complaint 'head trauma'. Another variant of automatic text classification could perform better. This variant could use *supervised machine learning*, which is machine learning with labeled training data. The labeled training data could be the previously entered unstructured texts and the selected presenting complaints, for example. This training data must be correctly labeled, since all future decisions are made based on this training data.

The goal of this thesis is improving the triage system by using supervised text classification. In this chapter the terms triage and automatic text classification will be explained further. Also the problem statement, research questions and research method will be discussed.

1.1 Triage

Triage is the process of determining the urgency of the request for help of a patient calling the emergency call center. A triage can be performed physically or by phone. In this thesis only triages performed by phone are discussed. A triage officer can be supported by a *Clinical Decision Support System* (CDSS). An example of an CDSS is the triage system of Topicus Zorg, called *Topicus Triage Module* (TTM). An overview of the layout of TTM is shown in figure 1.1. TTM supports specialized triage officers in emergency call centers when they perform a triage. One characteristic of this domain is the speed that is involved, since the triage should be performed immediately. Also, there is often no physical contact, which restricts the ways of getting information. In case of a triage by phone, the only available information is verbally communicated between the triage officer and the caller.

The TTM implements the Dutch triage standard called *Nederlandse Triage Standaard*¹ (NTS). The triage officer can enter unstructured text, describing the medical symptoms of the patient in natural language, into the system. This is done in the text field marked as 1 in figure 1.1. The entered text is 'person did hurt his leg by walking into a lamp post'. The system will recognize some words in the text (using keyword scanning) and then suggest presenting complaints. These suggested presenting complaints are marked as 2 in figure 1.1. The suggested presenting complaints are 'limb trauma' and 'leg pain'. After one or more presenting complaints are chosen by the triage officer a list of

¹http://de-nts.nl

tm	Welkomstpagina	Triages Laatste 10 uur	1 Beheer		Dummy-medewerk	ker 🗸
06-02-	-2015 10:05 🖸					
Patiën	tgegevens	Naam	Man	Vrouw geboortedatu	n Leef Jaar 🔻	
Gevaa	r voor hulpverlening	Nee Ja				
Mediso	che kenmerken	Persoon heeft been verwon	d tegen een lantaampaal	opgelopen		441
		Airway Bre	athing Circulatio	n Disability	Reanimatie ABCD-ve	eilig
Ingang	jsklachten	1 i 🗌 Beenklachten	2	1 i 🗌 Trauma e	extremiteit	*
Mee	er ingangsklachten					<
Triage	criteria					
Advies	s toevoegen	٩				
Adviez	ten					
Omsta	ndigheden	Achteraf				

FIGURE 1.1: The TTM with unstructured text and suggested presenting complaints

standardized questions (from the NTS) will be shown. This is shown later on in figure 3.1. After answering these questions a follow-up action (e.g. sending an ambulance) will be presented (not shown in a figure).

This thesis focuses on the translation from unstructured texts to presenting complaints. The TTM and its current limitations will be explained further in chapter 3.

1.2 Automatic text classification

One practice of machine learning is *text classification*. Text classification, also called text categorization, focuses on classifying text documents, photo's or music pieces in one or more categories (also called classes or labels in this thesis). The categories could be subject, year of publication, etc.

Text classification assigns a text document (a document could contain one word, one sentence or a complete paragraph), to one or more predefined classes. This can be done manually or automatically. To classify a large number of text documents manually is an expensive and time consuming task. Classifying documents automatically can be done by using keyword scanning or labeled training data, for example. Automatic text classification is consistent, the same text will be classified in the same way. For manual text classification this might not be the case, since each person interprets a text different.

Automatic text classification can be divided into three categories; supervised, unsupervised and semi-supervised. Supervised text classification uses labeled training data to categorize texts. The texts will therefore be categorized by categories, predefined in the training data. Unsupervised text classification does not use labeled training data. An example of an unsupervised text classification system is a rule-based text classification system, such as keyword scanning. Semi-supervised text classification is a combination of supervised and unsupervised text classification. Both labeled and unlabeled training data is used for the classification task.

This thesis focuses on supervised text classification as replacement of the currently used unsupervised text classification in TTM. In chapter 2 commonly used supervised text classification techniques will be discussed.

1.3 Problem statement

There are three problems with the unsupervised text classification method of TTM. The first problem is that not all words of an unstructured text are used for determining the wanted presenting complaints, because only keywords are recognized. Therefore, sometimes obvious presenting complaints are not suggested. Also too many, and thereby unfocused, suggestions are given sometimes. The second problem is that the system does not learn from its errors. Wrongly suggested presenting complaints will be corrected by the triage officer for each triage. However, the next time the system will suggest the same presenting complaints, since the previous correction is not used by the triage system. The third problem is that the suggestions are currently not ranked, making it hard for the user of the TTM to choose the most important presenting complaint(s) if multiple presenting complaints are suggested. An in depth analysis of the problems can be found in chapter 3.

Supervised text classification could solve these problems. The first problem is solved since the complete text is used for both training data and new texts that need classification. The second problem can be solved by expanding the training data with new entered triage documents. By using supervised text classification ranking could be easily implemented, since most supervised text classification techniques could calculate the relevance of a presenting complaint to the unlabeled text.

Besides unstructured texts in the TTM, there are more characteristics for medical texts. These characteristics are discussed first before talking about limitations of a keyword scanning system.

1.4 Research Questions

The thesis has one main research question; What is the best classification method for medical text classification? The goal of this question is finding a model that describes the best way of classifying medical texts, especially triages.

In order to answer the main research question, four questions are defined.

- What are the characteristics of medical texts that complicate medical text classification?
- What are the limitations of a keyword scanning system for medical text classification?
- What are other classification methods for medical text classification?
- Given the best classification method, what variation of this classification method performs best?

The answers for these four questions combined gives the answer to the main research question. The characteristics of medical texts and the limitations of a keyword scanning system have influence on the way of viewing classification methods, other than keyword scanning. When the best classification method is found, this method can be modified in order to improve the classification result.

1.5 Research Method

This thesis focuses on improving automatic text classification for medical triages. The thesis is divided in two parts. In the first part, the limitations of the current triage system

are described. In the second part, an approach based on supervised text classification is implemented and evaluated.

1.5.1 Method

The four questions are answered in the following way. The first question, 'What are the characteristics of medical texts that complicate medical text classification?', is answered by performing a literature study and comparing the found characteristics to a sample of the data collection. The data collection contains historical unstructured triage texts and presenting complaints chosen by the triage officers. The data collection is described more extensive in chapter 3. The second question, 'What are the limitations of a keyword scanning system for medical text classification?', is answered by analyzing the errors found in TTM using the data collection. The third question, 'What are other classification methods for medical text classification?', is answered by giving an overview of commonly used classification methods based on literature. One classification method will be chosen to be used for the following question. The fourth question, 'Given the best classification method, what variation of this classification method performs best?', is answered by first proposing a software system that uses this classification method. Parameters are created to influence the classification method and aiming to improve it. The parameter implementations are described. For each parameter at least one implementation is tested in an experiment, to find the best combination of parameter values. The found classification method and best performing parameter combination are then used to compare to TTM.

1.5.2 Overview

In the next chapter an introduction to information retrieval, natural language processing and commonly used supervised text classification methods will be discussed. Followed by a chapter about the limitations of the TTM using keyword scanning. In chapter four a software system, based on the best classification method in this case, will be discussed. This software system will be evaluated, which is described in chapters five and six. The last chapter of this thesis contains the conclusion and future work.

Chapter 2

Background

This chapter gives an overview of information retrieval, natural language processing, commonly used methods of supervised text classification and related work in the medical text classification domain.

2.1 Information retrieval

This section is a quick introduction to *information retrieval* (IR). The focus is on information relevant for this thesis. A more elaborate introduction to IR can be found in Manning (2008)[1].

'Information retrieval is finding material (usually documents) of unstructured nature (usually text) that satisfies an information need from within large collections (usually stored on computers)'[1]. An example of an IR system is a library search system. One can enter a search query containing words that should (not) be present in the books. IR can be done by just going through the documents (in this example books) and checking word for word if the document does (not) contain the requested words. This is called grepping. Grepping can be done for a small collection, but for a large collection like in a library this will take too much time. A solution to this problem is *indexing*, the documents are indexed in advance and a *term-document matrix* is created. This matrix contains all unique words and all document names. The cell corresponding to a word and document contains value 1 if the word is present in the document and 0 otherwise. For example, we have the following three documents, each containing a small text.

- Document A: 'Pain on chest'
- Document B: 'Pressure on chest'
- Document C: 'Pain around meniscus'

Each word is called a *term*. The term-document matrix for these documents is shown in the following table.

Document	pain	on	chest	pressure	around	meniscus
A	1	1	1	0	0	0
В	0	1	1	1	0	0
С	1	0	0	0	1	1

TABLE 2.1: Term-Document Matrix

The documents could also be represented in a *vector space model*, which is a vector representation of a certain document set. Each vector corresponds to a single document, and each item in the vector corresponds to a term in the document. Each dimension in a vector corresponds to an index term. The value of this index term is 1 if the term occurs in the document and 0 otherwise. The example documents above could be represented as follows.

- $D_A = \{1, 1, 1, 0, 0, 0\}$
- $D_B = \{0,1,1,1,0,0\}$
- $D_C = \{1, 0, 0, 0, 1, 1\}$

Instead of using this binary encoding, terms can be weighted according to their importance, for example with *term frequency - inverse document frequency* (tf-idf). In a document collection, each term has a different importance in a certain document. The tf-idf calculates the weight for every term in a document, taking all documents into account. The more a word occurs in a document (term frequency), and the less it occurs in the other documents of the collection (inverse document frequency), the higher the weight is. The score is highest when a term occurs often in a small subset of the document set. The score is lower when a term occurs more times in other documents. tf-idf is widely used to compare the similarity between documents. Also, tf-idf is used for queries by calculating the similarity of a query q with a document d, providing a ranked list of the most relevant documents. This practice is used in the k Nearest Neighbors classification technique, which is described in section 3 of this chapter.

Word combinations, like word *n-grams*, are also used in IR. Word n-grams are n adjacent words from a given text. N-Grams of size 1 are called 'unigrams', of size 2 'bigrams', of size 3 'trigrams', and with a size of more than 3 words, they are simply referred to as 'n-grams'. For example, the bigrams of the sentence 'Pain on chest' would be 'pain on' and 'on chest'. N-Grams could also be used for letters or syllables, which works the same as described for word n-grams.

2.2 Natural Language Processing

In the software solution, described in chapter 4, *Natural Language Processing* (NLP) techniques are used. Therefore, an overview of NLP techniques is given in this section.

Within searching and categorizing documents, no understanding of the lexical structure of the text is needed. Processing lexical structure, among other language specific characteristics, is part of NLP. NLP is a broad research area, focusing on understanding natural language by computer systems. This research area is an addition to the IR area, since understanding the natural language is a good starting point for more complex IR operations. IR is searching for information, NLP is understanding natural language and NLP techniques could be used to improve IR. This can be done by recognizing persons and companies in texts, for example. NLP can be divided into the following five levels [2].

- 1. Morphological and lexical analysis
- 2. Syntactic analysis
- 3. Semantic analysis
- 4. Discourse integration
- 5. Pragmatic analysis

The first four levels each have their own techniques, which could be combined by creating a pipeline. Each level is used as preprocess for the next level. For example, morphological an lexical analysis is used as preprocess for syntactic analysis.

2.2.1 Morphological and lexical analysis

The first level (morphological and lexical analysis) contains the following techniques.

- *Tokenization*, basically splitting a sentence into symbols, words or phrases. In its most simple form, each space and punctuation mark is the starting point of a new token.
- Sentence segmentation, which is detecting the boundaries of a sentence. This is typically done by looking for periods, question marks, exclamation points and capital letters. However, a period is also used in abbreviations, so sentence segmentation is not as straight forward as it sounds.
- Word segmentation, also called *decompounding*. This is the process of splitting a word that contains multiple nouns into separate words.
- *Stemming* is cutting of the last part of a word using predefined rules. For example, 'drive' and 'driving' would become 'driv'. By doing this word variants are reduced to the same words, which are easier to recognize as the same.
- Lemmatization is a more sophisticated method of stemming using dictionaries, which returns the base of the word instead of the stem. For example 'driving'

would become 'drive'. Notice that 'calling' becomes 'call', which is different from the 'driving' example. Lemmatization is more complex than stemming, because a lot of language knowledge is required to perform this method correctly.

2.2.2 Syntactic analysis

On the syntactic analysis level there are two techniques.

- *Part-of-Speech* tagging (PoS) tags parts of text, such as nouns, verbs, adjectives, etc. When a word has multiple syntactic roles, it is hard to tag the word without looking at the words around it.
- Chunking labels parts of text as phrases, such as noun phrases or verb phrases.

2.2.3 Semantic analysis

The third level (semantic analysis) contains the following three techniques.

- *Named entity recognition* (NER) labels parts of text that contain predefined entities, like persons, organizations or locations.
- Semantic role labeling (SRL) labels parts of text that have a specific role in the text. For example 'The text was written', where 'The text' is the item (argument that undergoes a change of state) and 'written' is the action (argument expressing some dimension).
- Word-sense disambiguation (WSD) identifies which meaning of a word is used in a sentence, when the word has multiple meanings by looking at the surrounding words.

2.2.4 Discourse integration and pragmatic analysis

On the discourse integration level there is one technique, namely *Coreference resolution*, which is finding different words that refer to the same single entity, e.g. a person or location. The fifth and last level (pragmatic analysis) does not contain a clear technique,

but focuses on reinterpreting a text. For example, 'close the door?' should be interpreted as an request instead of an order.

The described NLP techniques could be used for preprocessing the unstructured text before classification. For example, tokenization and stemming are used in the implementation of the proposed software system.

2.3 Text classification

Text classification assigns a text document to one or more predefined classes. Previously described IR techniques can be used for text classification.

In this section text classification techniques will be discussed and compared. At the end of this chapter related work in medical text classification will be discussed. The focus hereby will be on supervised text classification, since labeled training data is used.

2.3.1 General

A classifier is an algorithm that implements classification. The simplest classifier is a *two-class classifier* or *binary classifier*. This type of classifier determines if a document belongs to one of two classes. This could be two different classes (e.g. trauma raised after an accident or pain that became worse over a longer period of time) or one class (e.g. diabetes or not). When more than two different classes are used, one two-class classifier is not sufficient. In this case, there are two methods to create a *multi-class classifier*, which determines the class(es) a document belongs to.

The first method is called *one-of*, which can be used to determine whether a document belongs to a specific class. This can only be exactly one class, so the classes should be mutually exclusive. The one-of method also needs a classifier for each class, where the training set (a set containing labeled document that is used for training in classification) consists of documents labeled with that class and documents not labeled with that class. The unclassified (or unlabeled) document is also entered into each classifier separately, but instead of assigning the document to all classes, the document can only be assigned to one class. This is done by giving confidence values or probability scores to the classes. The class with the highest score is chosen. The second method is called *any-of.* This method can be used to determine to which classes a document belongs. This can be zero, one or more classes. This implies that the classes may overlap. The any-of method needs a classifier for each class, where the training set consists of documents in a particular class and documents not in that class. An unclassified (or unlabeled) document is processed by each classifier separately. Each classifier determines of the document belongs to the class that is tested by the classifier. The different classifiers do not influence each other. Using any-of classifiers is also called *multi-label classification*. For example, a patient could be suffering from diabetes and leg pain at the same time. In this case we want to assign both labels to the triage text. This type of classification can also be used for ranking.

2.3.2 Evaluation of text classification

A supervised text classification algorithm uses a training dataset. This dataset contains labeled documents, which are used to train the classifiers. After training, an unclassified document can be classified by the classifiers. The classifiers then return the found labels for the document.

For evaluation of the trained classifiers, a test dataset is used. This dataset contains labeled documents that are not used for training the classifiers. Each document (without its labels) is classified by the classifiers. The classifiers then return the found labels for the document. The found labels are then compared with the labels that were originally assigned to the document in the test dataset.

The effectiveness of the classifiers can be measured using the measuring method *recall*. The efficiency of the classifiers can be measured using the measureing method *precision*. This can be done for each document or for each label (in this case, presenting complaint). Recall per document is the fraction of relevant labels that are retrieved. Precision per document is the fraction of retrieved labels that are relevant.

The recall per label is calculated by dividing the number of times the label is suggested and expected, by the number of times the label is expected. The precision per label is calculated by dividing the number of times the label is suggested and expected, by the number of times the label is suggested. The *F*-measure is a commonly used measure that combines recall and precision into a single value by taking their harmonic mean, which is defined by the following formula.

$$F_{\beta} = \frac{(1+\beta^2) \cdot \text{precision} \cdot \text{recall}}{(\beta^2 \cdot \text{precision}) + \text{recall}}$$
(2.1)

Where $0 \leq F_{\beta} \leq 1$

and $F_{\beta} = 1 \Leftrightarrow \text{precision} = \text{recall} = 1$.

The F-measure is commonly used with a β value of 1. By choosing value 0.5 or 0.25 the precision becomes more important than the recall. Choosing value 2 or 4 will make the recall more important than the precision.

When classification results are ranked, a rank-based metric should be used to assure the order of the presenting complaints is considered. One example of a rank-based metric is *mean average precision* (MAP). This metric calculates the mean of the average precision (AP) of each unclassified document. The average precision is calculated by averaging the rank precision of the relevant documents. The rank position of relevant documents that are not retrieved is assumed to be 0. The AP is defined by the following formula.

$$AP = \frac{\sum_{i=1}^{n} precision(i) \cdot rel(i)}{R}$$
(2.2)

Where n is the number of retrieved documents and R is the total number of relevant documents. precision(i) is the precision of the retrieved documents at rank i. rel(i) is a binary function which indicates if the document retrieved at rank i is relevant (1) or not relevant (0). This assures that missing a relevant suggestion in the ranked list lowers the AP value and thereby also the MAP value[3].

2.3.3 k Nearest Neighbors

The k Nearest Neighbors (kNN) algorithm can be used for text classification, but also for recommender systems¹. This algorithm is a lazy learning algorithm, which means that the query is compared to the training dataset, without training. The algorithm defers

 $^{^1\}mathrm{For}$ example, systems that give a suggestion which movie to see next, based on your previously seen movies.

its calculations until classification is needed. kNN assigns each unclassified document to one or more classes of its k closest neighbors. This is done by calculating the similarity or dissimilarity between the unclassified document and the documents in the training dataset. For example, by counting the number of words that are the same between the unclassified document and a document in the training dataset. An unclassified document can be expected to have the same label as the training documents located in the local region of the unclassified document (with high similarity). When the found neighbors are part of different classes, all these classes are chosen. The choice of a k value for kNN is typically in the range 20 to 40[4].

An advantage of kNN is that it is simple to implement, since kNN only needs two parameters, k and similarity or dissimilarity. Furthermore, kNN is a variant of *memorybased learning*[1]. This means that the training data is memorized and used during classification. A disadvantage is that more time is needed to compute the similarity or dissimilarity for each document when using a high k value. kNN therefore also performs slow on a large training set.

2.3.4 Support Vector Machines

Support Vector Machine (SVM) classifiers attempt to partition the documents by projecting them and the use of boundaries between the different classes. The key in such classifiers is to determine the optimal boundaries between the different classes and use them for the purposes of classification. The main principle of SVMs is to determine separators in the search space which can best separate the different classes[4]. The algorithm looks for an area that is as far as possible from any data point. The distance between a decision surface and the closest data point is called the margin of the classifier. This margin is used to determine support vectors; point that have a maximal margin between them, without any point in between.

The SVM algorithm is implemented using two-class classifiers or binary classifiers. Therefore, the decision boundaries² should be linear. However, a training document might end up on the wrong side of the decision boundary and therefore in the class that is not the best fit. This can be fixed by a kernel trick, which projects the points in a

²The boundaries between vectors.

higher dimensional space[1]. Because of the use of two-class classifiers or binary classifiers, this algorithm can be implemented for multi-label classification when the any-of method is used.

An advantage of this algorithm is that SVMs are fast at training and classifying. A disadvantage is that this technique acts like a black box, it is hard to predict the performance of an implementation and intermediate results cannot be used or modified. Also a large training set is needed for each class (minimum of 200 training documents per class) to train correct classifiers[1].

2.3.5 Naive Bayes

The Naive Bayes (NB) algorithm classifies texts based on the probability of the documents belonging to the different classes. This is done by comparing the word presence in a new document with the training documents[4]. This technique assumes that the classes are mutually exclusive. NB can use two different models; *multinomial* and *Bernoulli*. The multinomial model uses each word in the document that has to be categorized. This model than compares these words with the words that are part of the training data of each class. The Bernoulli model generates binary attributes for each word in a specific class, containing value 0 when this word is not present in the document and value 1 when this word is present in the document[1]. This algorithm can be implemented for multi-label classification when the any-of method is used. This also works around the assumption of mutually exclusive classes.

An advantage of the NB algorithm is that it easy to implement and performs well, since only a small training set is needed for each class. A disadvantage is that a classifier is created for each class and each classifier needs a set of documents containing the class and another set of documents not containing the class.

2.3.6 Comparison

All three classification methods have their advantages and limitations. This section discusses the advantages and limitations of the classification methods in five areas in the context of the TTM, which are also shown in table 2.2. The first area is the ability to implement multi-label classification. kNN can be extended to support this. Both

		Non-mutually		Modifiability	Compu-
Classification	Multi-	exclusive	Small	intermediate	tational
method	label	classes	dataset	results	time
kNN	++	++	++	++	+
SVM	+	++	_	_	++
NB	+	+	++	++	++

TABLE 2.2: Comparison of the classification methods

SVM and NB need to be transformed in order to support multi-label classification. The classes (presenting complaints) of the TTM are not mutually exclusive, which is the second area. This is not a limitation for kNN. For SVM and NB, this is also not a limitation as long as the any-of method is used. The third area is the size of the dataset. The used development dataset contains 7,863 cases, as described in chapter 3. This is a relatively small dataset. kNN and NB can handle a small dataset. SVM needs a bigger dataset. The fourth area is modifiability of intermediate results. kNN and NB can be modified to handle intermediate results differently. SVM does not have this property. The fifth and last area is the computational time needed for classification. SVM and NB use trained classifiers, which makes that they need training time but are fast at test time (when unknown texts are classified). kNN does not use training time, so the test time is longer. Of course, the training and test durations are linked to the size of the dataset. Considering these five areas, kNN is chosen to be used for multi-label classification. This technique works well with the small dataset and intermediate results can be modified, to influence the classification outcome.

2.4 Related work

In this section the related work to characteristics of medical texts and medical text classification is described.

2.4.1 Characteristics of medical texts

Ten characteristics in are found in literature. The first characteristic is that medical texts contain short sentences, in *telegraphic style. Shorthand text* is the second characteristic. Examples of shorthand text are abbreviations, acronyms and local dialectal shorthand

phrases. The third characteristic is *misspelling*. This challenge occurs often in text without spell check. Clinical texts can also contain *special characters*, for example when describing a prescription of medication, like '40 mg/d'. This is the fourth described characteristic. The fifth characteristic is that users of a system sometimes try to create some *self-made structure* in the free text, for example by adding extra characters, like a slash, to create a tabular format and make the text more readable. The sixth and seventh characteristic are synonymy and ambiguity[3]. These characteristics are not specific for medical texts, but occur in medical texts as well as in other texts (for example, financial texts). Different words with the same meaning are called synonyms. For example, 'headache' could also be described as 'pounding' or 'throbbing head'. One word with different meanings is called ambiguous. The last three characteristics focus on contextual information. These characteristics are also not specific for medical texts. The eighth characteristic is *negation*. For example, 'no pain on chest'. *Temporality* says something about the time in which an event occurs. For example, 'leg trauma three years ago'. This is the ninth characteristic. The tenth and last characteristic is event subject identification [5], where another person is meant. For example, 'mother has hypolactasia³'.

Not recognizing contextual information, can give unwanted results. For example, when the phrase 'no pain on chest' is not recognized as negated, a classification system could interpret pain on chest or heart attack, while this is incorrect. The occurrence of these characteristics in the dataset are checked in the next chapter.

2.4.2 Medical text classification

In Gerbier (2011)[6], a system is described that automatically extracts and encodes information in texts, using NLP. This system is part of an information retrieval process. The information encoded by this system is used as input for another system, which is not part of the research. 100 computer generated reports, containing medical information in text, were used as test data. In the process the texts were split into sentences. This was done by tracking periods followed by a space or when 2 groups of words were separated by a line break. The identified sentences were then further split into phrases. This was done after looking for punctuation marks (question marks, exclamation marks, commas,

³Medical term for lactose intolerance.

parentheses and semicolons), coordinating conjunctions and prepositions (and, but, or, therefore, however, neither, nor, because, and with). After the phrases were created, negations were identified. This was done by search for different negation methods (no, not, nor, none, lack of, lack, lacking, of absence, absence of, the absence, devoid of, does not, did not, didn't, doesn't, is not, isnot, isn't, isnt, has not received, has not received any, has not, destitute of, devoid of, never). Phrases containing negation were removed. Next, a list of non-standard terms (abbreviations, acronyms, spelling errors and synonyms) was used for recognizing these terms and replacing them with a standard term (which would be recognized by the next system). Also numeric values were spotted and removed (since the next system cannot handle numeric values). Finally, the phrases are concatenated again into one text, which then is used as input for the next system.

Classification method kNN is used by Huang (2011)[7] to retrieve similar documents and extract possible classes for a target document. The extracted classes are then ranked using a learning to rank system. 200 documents were used as training set and two sets of 200 and 1000 documents were used as test sets. A class was extracted by counting the number of neighbor documents in which the class occurred and summing the document similarity scores.

Villena Roman (2011)[8] describes a hybrid approach of supervised text classification and unsupervised text classification. A kNN implementation is fine-tuned by a rulebased system. A large document collection was used for training (108,838 documents for 1,349 categories). For testing, a smaller document collection was used (756 documents, with an average of 5.16 categories per document). The kNN implementation, uses tfidf weighting and a k value of 200. The rule-based system is simplified. For each category (class) there are three collections of terms; positive terms, negative terms and relevant terms. If an unclassified document gets a class suggestion from the classification method, the rule-based method accepted, rejects or boosts (for example, by counting this class multiple times) this class based on the three term collections. If the unclassified document contains at least one word from the positive terms collection of the class, this class is accepted. Otherwise the class is rejected. If any word in the unclassified document occurs in the negative terms collection, the class is rejected (also if the class was first accepted using the positive terms collection). The class is boosted if the class is already accepted and at least one word in the unclassified document occurs in the relevant terms collection.

Chapter 3

Current Practice

In this chapter the TTM is analyzed in more detail. Also, the dataset used in this thesis is explained.

3.1 Current System

Triage is the process of determining the urgency of the request for help of a patient calling the emergency call center. The TTM helps specialized triage officers at an emergency call center to perform triages. Short unstructured texts that describe the medical symptoms of reporting patients are written down in the TTM. The TTM implements the Dutch triage standard called NTS. The triage officer can enter unstructured text, describing the medical symptoms of the patient in natural language, into the system. The system will recognize some words in the text and will then suggest presenting complaints. This translation from unstructured texts to presenting complaints is not part of the NTS, but is an addition made by Topicus Zorg. The presenting complaints are predefined by NTS. After one or more presenting complaints are selected by the triage officer, a list of standardized questions (from the NTS) will be shown, as seen in figure 3.1. After answering these questions a follow-up action (e.g. sending an ambulance) and urgency of the request for help will be presented (not shown in a figure). A triage officer could also chose a presenting complaint that was not suggested by the system.

The TTM is a Software as a Service (SaaS) application, which means that the module is accessed via a web browser. The input field for the unstructured text is a basic text

<u>Welkomstpa</u>	gina Triages Laatste 10 uur 👥 Bel	heer Dummy-medewer	rker 🦷
06-02-2015 10:05 O			
Patiëntgegevens	Naam	Man Vrouw geboortedatun Leef Jaar •	
Gevaar voor hulpverle	ning Nee Ja		
Medische kenmerken	Persoon heeft been verwond tegen e	een lantaampaal opgelopen	4
	Airway Breathing	Circulation Disability Reanimatie ABCD-	veilig
Ingangsklachten	1 i 	1 i 🗌 Huidklachten	
Meer ingangsklacht	en		<
Triagecriteria	1 i Neurologische uitval:		
	I Neurologische uitval:	Nee Ja door hernia Ja, maar voorbij Ja	×
	1 i Indicatie trombolyse CVA:	Nee Ja Ja Nee Ja	×
	i Indicatie trombolyse CVA:	Nee Ja	×
	i Indicatie trombolyse CVA: i Aantal benen dik of rood:	Nee Ja 0 2 1	×
	1 i Indicatie trombolyse CVA: 2 i Aantal benen dik of rood: 2 i Stoornis doorbloeding:	Nee Ja 0 2 1 Nee Ja, verdenking ischemie Hevige arteriële bloeding	××××
	1 i Indicatie trombolyse CVA: 2 i Aantal benen dik of rood: 2 i Stoornis doorbloeding: 2 i Kortademig:	Nee Ja 0 2 1 Nee Ja, verdenking ischemie Hevige arteriële bloeding Nee Ja, snei ontstaan	× × × ×
	1 i Indicatie trombolyse CVA: 2 i Aantal benen dik of rood: 2 i Stoornis doorbloeding: 2 i Kortademig: 3 i Zwelling:	Nee Ja 0 2 1 Nee Ja Ja, snel ontstaan Nee of gering Fors	× × × ×

FIGURE 3.1: The TTM with questions

field. There is no auto-complete. All recent browsers have a spell check option, so the entered text could be spell checked, however this is not done by the TTM.

There are 48 presenting complaints, predefined by NTS. The presenting complaints are only shown after a linked keyword is spotted in the unstructured text. The selected presenting complaints (could be more than one) are saved as the category to which the entered unstructured text belongs. However, when a presenting complaint that was not suggested is chosen, this new knowledge is not used by the TTM for future triages.

The TTM is currently using keyword scanning. Each presenting complaint is linked to multiple keywords and each keyword is linked to one or more presenting complaints. As mentioned before, only keywords in the keyword list will be recognized.

3.2 Dataset analysis

The *Regionale Ambulance Voorziening Utrecht* (RAVU), an organization that coordinates all emergency care and ambulance transport in the province Utrecht in the Netherlands, made a dataset available for this research. The data collection contains 9,874 cases of triage texts that were entered at an emergency call center. Each case represents a call to the emergency call center between March 11, 2013 and February 23, 2014 and contains the unstructured text and the chosen presenting complaints.

The presenting complaint 'genital complaints' is least frequently used as label. This presenting complaint occurs 3 times in the data collection. All presenting complaints are represented in the data collection. The data collection is separated into a development set and a test set. This is done in a 80/20 distribution, 80% of the data collection is used as development set and 20% is used as test set.

The medical text characteristics, found in section related work of chapter 2, are checked for the development set. Of these 7,863 cases, the first case, and after that each 79^{th} case, is chosen. This makes 99 cases. All chosen cases are reviewed by hand for the previously described medical text characteristics. The characteristic *misspelling* is split into two new characteristics, *typo's* and *forgotten whitespaces*, since these have different approaches in correcting these characteristics. Typo's could be corrected by implementing a spell check. Forgotten whitespaces could be corrected by implementing decompounding. The number of occurrences of each characteristic is shown in table 3.1.

Medical text characteristics	Occurrence
Telegraphic style	99
Shorthand text	45
Negation	36
Synonymy	13
Typo's	11
Temporality	8
Forgotten whitespaces	7
Special characters	6
Event subject identification	4
Ambiguity	1
Self-made structure	0

TABLE 3.1: Occurrence of medical text characteristics in the development set

All reviewed cases were written in telegraphic style. This is expected, since one characteristic of the domain of performing triages is the speed that is involved. NLP techniques that rely on structured texts, like sentence segmentation or PoS, are therefore not useful. That 45% of the cases uses shorthand text, confirms that this domain has domain specific abbreviations, like 'pob'¹, which are already implemented in the keyword list. In 36 of the 99 cases, negation was found. This are phrases like 'no breathing' and 'not responding'. These phrases do not exclude a situation, but are rather informative. Therefore finding negation will only improve the the system in some cases. All other characteristics occur too less to be used for improvement.

3.3 System analysis

The data collection is used to reconstruct the suggested presenting complaints, which are needed to calculate the precision and recall of the current system. This is done by entering each unstructured text in a TTM instance with the most recent keyword list². The TTM often shows the correct presenting complaints, which results in a recall of 0.93. Too many presenting complaints are currently shown by the TTM, which results in a precision of 0.29.

Ten randomly selected cases in the data collection with a low precision and high recall were analyzed in order to find the limitations of TTM. The results of this analysis can be found in table 3.2. The first thing that stands out is that a lot of presenting complaints are suggested. Over these 10 medical texts only an average of 1.7 presenting complaints are chosen versus an average of 7.6 suggested presenting complaints. In one case a presenting complaint was chosen that was not suggested. Also some word combinations (like 'allergic reaction') are recognized, but also the individual words ('allergic' and 'reaction') are then recognized and added to the total of suggestions, which results in more presenting complaints.

In this chapter the current system and used data collection were analyzed. The current system performs good on recall and has room for improvement on precision. The data collection contains almost 10,000 cases, which is a good number of cases to be used for developing and testing the software system presented in the next chapter.

¹'Pijn op borst', meaning 'pain on chest'.

²The most recent keyword list dates from July 22, 2014

Medical text	Analysis
[location] accident this morn- ing car rollover check by emergency personal gets a	Only word 'headache' is recognized and 3 presenting com- plaints are suggested. This are all logical suggestions.
headache now	
Man has fallen communicative stumbled fallen on face sits straight connection lost	Only word 'fallen' is recognized. 7 trauma presenting com- plaints are suggested. 'face' could be used for reducing these suggestions to 3, but it is not used.
This afternoon fallen stum- bled. heavy back pain ten- dency to collapse. Morphine pill taken collapses now	Words 'fallen', 'back pain' and 'collapse' are recognized. 7 trauma presenting complaints plus 2 additional presenting complaint. 'back pain' could exclude some presenting com- plaints, however this is not done.
pain on back [medicine 1]. and [medicine 2]. effluence to leg and calf. [medicine 3] 2x 600 mg.	word combination 'pain on back' recognized and suggests 1 presenting complaint, 'pain' also recognized, which results in 4 additional presenting complaints. 'leg' recognized, 2 addi- tional presenting complaints. 'calf' recognized, but not ad- ditional presenting complaints (linked presenting complaint was already suggested)
Pain thorax	Should be 1 presenting complaint, but words are also recog- nized individually, which gives 7 suggested presenting com- plaints.
Headache	Only word 'headache' is recognized and 3 presenting com- plaints are suggested. This are all logical suggestions.
Fallen during walking gap in the head prob glass of glasses in eye	Word 'fallen' gives 7 presenting complaints, 'head' gives 4 more, 'eye' gives 1 additional presenting complaints. Pre- senting complaint 'Wound' is not suggested, but is chosen. Even if the text contains word 'head wound', this presenting complaint would not be suggested.
Very short of breath pain in stomach dull	'short of brearth', 'pain' and 'stomach' are recognized as individual words, which gives 11 suggested presenting com- plaints.
[age] visited doctor last week big bump on head headache ascertained did a scan col- lapses now and vomits not very communicative does re- spond	Recognizing 'bump', 'head', 'headache', 'collapses' and 'vomits' results in 10 presenting complaints.
Allergic reaction. [medicine 1] taken. vague about reason. pale. swollen tongue. short of breath	Recognizing 'allergic', 'allergic reaction', 'tongue', 'short of breath' results in 7 presenting complaints

TABLE 3.2: Analysis of 10 medical texts that have a low precision and high recall in $$\mathrm{TTM}$$

Chapter 4

Software System

In this chapter a conceptual overview is given, followed by the implementation and parameter variations.

4.1 Concept

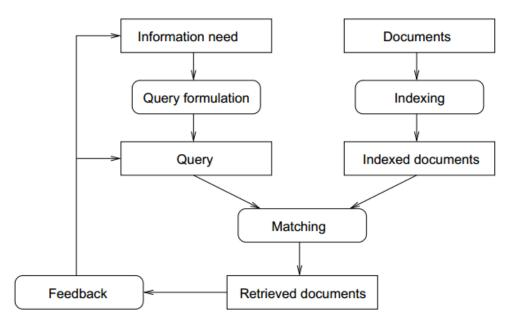


FIGURE 4.1: General information retrieval process

Croft (1993)[9] describes a general information retrieval process as shown in figure 4.1. In this model, the separation between labeled and unlabeled documents is clearly illustrated. The set of labeled documents is indexed (as described in chapter 2), whereas unlabeled documents are used for query formulation. By matching the query with the indexed documents, similar documents will be retrieved. A feedback loop is included, to further specify the query if the retrieved documents are not the expected result. This model will be adapted for the classification of unlabeled triage documents.

4.2 Model

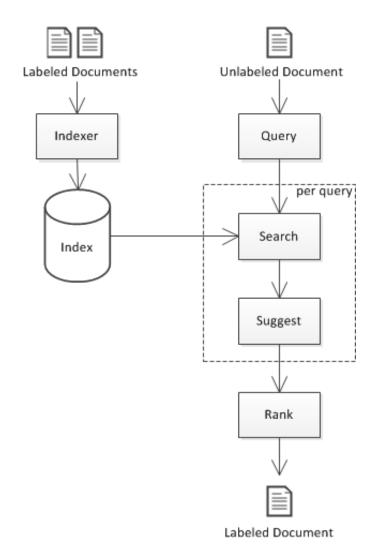


FIGURE 4.2: IR model for classification of unknown triage documents

In figure 4.2 the classification of unknown triage documents is described generally. kNN is used as classification technique in this model. An *index* of the labeled documents (the training collection) is created by the *indexer*. Presenting complaints linked to a document will stay linked to this document in the index. This index is created once; all

searches can be done on the same index. Of course, the index need to be recreated after some time. For example, when a new training collection is available.

A query of the unlabeled document is created. This is can be done in two ways. One way is combining all words in the document in one OR-query. The other way is using n-grams (for example, unigrams) to create a query per n-gram. When using n-grams, multiple queries will be created and the results of these queries will be combined later, in rank. For each created query a search is done. A query is used to find the nearest neighbors. This can be done using a fixed k (the number of nearest documents) or based on a minimal similarity score. The linked presenting complaints of the found nearest neighbors are then evaluated in *suggest*. The same presenting complaints are counted and included in the result using one of three methods. The first method is using a fixed top; only the most occurring presenting complaints are included. The second method is a dynamic top, related to the value of k. For example, only presenting complaints that at least occur 1/3 of the value of k are included (so if k is 30, 10 of the 30 documents have to be labeled with the same presenting complaint). The last method is a minimum similarity score that should be met after summing the similarity scores of all the same presenting complaints. In rank all the same included presenting complaints of all query results are counted or their scores are summed. Then, the list of presenting complaints is ranked, so the most probable presenting complaints are on the top of the list. Last, a top is used to cut off the top of the ranked list in order to reduce the number of assigned presenting complaints to the unlabeled document.

4.3 Parameter selection

In this section the different parameters are discussed in more detail. First the query construction method is discussed, followed by nearest neighbors and scoring method. Then top and complaint coverage are discussed. These parameters are chosen because they could improve the precision of the system.

4.3.1 Query construction method

Query construction method occurs in query in figure 4.2. Two methods could be used, OR-query or Unigrams. The OR-query method constructs one big OR-query of all words

in the text that needs classification. By using this method documents that contain more words of the query will get a higher score than documents only containing one word of the query. The other methods is Unigrams. For each unigram a query is created, to avoid that a unigram is overruled by other unigrams (which could be the case if a 'OR'-query is constructed). The results of all queries are combined into one result of presenting complaint suggestions, as described in section 4.4. However, doing this could result in *overfitting*[1]; Suppose an unigram, for example 'sidewalk', happens to occur only in documents labeled with presenting complaint 'headache'. In this case the presenting complaint will be suggested for this unigram, which is clearly not suppose to happen. This disadvantage can be reduced by using *cross-validation*. In cross-validation the dataset is split into multiple sets. Each set is once used as test set and the other sets are used as training set. Cross-validation will be explained in more detail in the next chapter. Another method to reduce overfitting is to combine the results of all unigram queries and create one ranked result for the original query of the document that needed classification. This is done in rank in figure 4.2. By doing this, multiple unigrams queries that suggest one specific presenting complaint will outweigh a single unigram query that suggests a specific presenting complaint.

4.3.2 Nearest neighbors

Nearest neighbors occurs in search in figure 4.2. This parameter is used to specify the number of nearest neighbors used for counting the presenting complaints per query. A low value will result in a small number of documents that are similar to the query. A high value will result in a larger number of documents, but also less similar document are returned.

4.3.3 Scoring method

Scoring method occurs in rank in figure 4.2, although the scores are already calculated per query in suggest. In rank the scores of multiple queries are combined to create scores for the document query. When using the OR-query method, only one query is used, so combining scores is not needed then. The first scoring method counts the amount of returned presenting complaints that are the same and is called *count*. The second scoring method sums the scores of the returned presenting complaints that are the same and is called *score*. The difference between these scoring methods is that the second scoring method uses the similarity (to the query) of each found document. The first scoring method ignores the similarity, a distant document is in this case counted equally as a document close to the query.

4.3.4 Top

Top occurs also in rank in figure 4.2. This parameter defines the maximum number of different presenting complaints that can be assigned to the unclassified unstructured text. First, if there are multiple queries these results will be merged. Second, the results will be ranked and only the top will be presented. The top assures that not too many presenting complaints will be assigned to the unclassified text, as happened in the current practice. For example, only the top two presenting complaints will be suggested, out of a ranked list of eight presenting complaints. A triage officer most often chooses only one or two presenting complaints. A low top value will ensure less suggested presenting complaints, which will result in a high precision if relevant presenting complaints are suggested. A high top value will result in a high recall, since there is more chance to suggest the right presenting complaints.

4.3.5 Complaint coverage

Complaint coverage occurs in suggest in figure 4.2. A way to reduce the number of apparently unwanted presenting complaints is setting a minimum number of documents that should represent the presenting complaint before counting it. This parameter is called *min docs* and is chosen to be linked to the nearest neighbors parameter. An advantage is that occasionally occurring suggestions will be excluded. For example, when 30 nearest neighbors are evaluated and only two documents suggest a specific presenting complaint, this presenting complaint should probably not be suggested. A minimum of $\frac{1}{10}$ will then ensure that only presenting complaints that occur in at least three documents are considered. A disadvantage of this method occurs when a presenting complaint is represented by very few documents in the training collection. Setting a minimum of documents with the same presenting complaint will then result in loss of this specific presenting complaint. This disadvantage can be solved by adding more documents labeled with the presenting complaint to the training collection.

4.4 Implementation

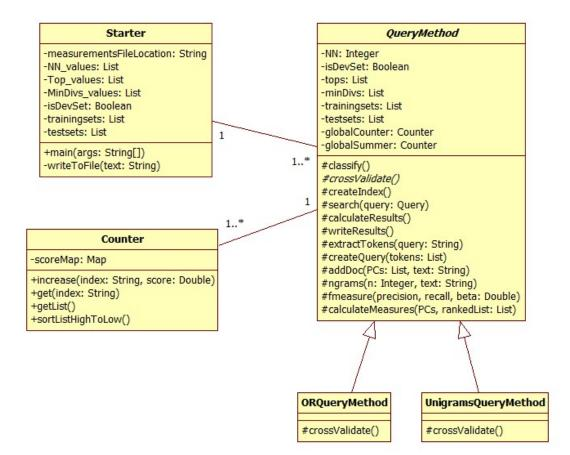


FIGURE 4.3: Classdiagram of the software system

As seen in figure 4.3 the starter is used to define the parameter values Nearest Neighbors, Top and Complaint Coverage. The method used for parameter Query construction method can be chosen by calling either the ORQueryMethod or the Unigrams-QueryMethod. The Scoring methods count and score are always used. For each NN value a new Query construction method is called. Within this method, for each cross-validation iteration (combination of test and training sets) all Top and Complaint Coverage values are tested. The precision and recall is kept in a Counter for each combination of these parameters values. By doing this, each cross-validation iteration is used efficiently.

The text search engine library Apache Lucene $Core^1$ is used in this implementation. For indexing, the Snowball² stemming algorithm is used in order to handle similar words as

 $^{^{1}}$ http://lucene.apache.org/core

²http://snowball.tartarus.org

the same. For example, 'falling' and 'fallen' will both be 'fall' after stemming. Also some misspelling is corrected using the same stemming algorithm. For example, 'heaadache' and 'headache' become 'headache'. For creating the queries, tokenization is used to either identify single words for a big OR-query or creating word n-grams. The query is separated into words based on serried characters. Punctuation marks are included, if not at the end of the query. Also a stopword list is used. This list contains words that are not useful in the text. For example, 'the' and 'also'. These words are ignored.

$$score(q, d) = wordsInDoc(q, d) \cdot \sum_{w \text{ in } q} (tf\text{-}idf(w, d) \cdot fieldLength(d))$$
(4.1)

During searching, the words in the query are searched in the indexed documents. This is done using tf-idf. For each word w in the query q, the more times that word is found in document d and the less different documents that word is found in, the higher the tf-idf score for that word. The tf-idf score is multiplied with a computation of the word length of the document. This will ensure that short texts (which are often more to the point) contribute more to the score than longer texts. The result of this multiplication is then summed for each word in the query. Next, this summation is multiplied with the number of words in the query that are found in the document. The result is a score for that document with that query³. This score is used in ranking the presenting complaints.

The suggesting and ranking parts of the model are combined in this implementation. For each query the count and sum of each presenting complaint is calculated, as described in figure 4.4. The count and sum are only used when the prerequisites of suggesting are met (in the figure; 'number of the presenting complaint is higher than 3'). After all queries are executed, the global counter and summer are sorted from high to low, so a ranked list is obtained.

 $^{^{3}}http://lucene.apache.org/core/4_10_0/core/org/apache/lucene/search/similarities/TFIDFSimilarity.html (note that boosting is not used in this experiment)$

Data: List of all nearest neighbors

Result: The count and summed scores of each presenting complaint foreach *document doc in list list* do

 \mathbf{end}

for each presenting complaint pc in list of all presenting complaints do

 \mathbf{end}

FIGURE 4.4: Algorithm for counting and summing the same presenting complaints

Chapter 5

Experimental Design

This chapter discusses the evaluation metrics and data collection used in the experiment. Also the method of finding the best combination of parameters is described.

5.1 Evaluation metrics

The current practice does not suggest ranked presenting complaints. Therefore using a rank-based metric, like MAP, makes it hard to compare the results of the software system with the current practice. So, a rank-based metric will not be used in this experiment. Precision and recall do not consider the ranking of the presenting complaints, therefore these measures are used to measure the effectiveness of the software system. Recall is the fraction of relevant labels that are retrieved. Precision is the fraction of retrieved labels that are relevant. Precision and recall trade off against one another. You can get a recall of 1 by suggesting all presenting complaints, but this will result in a very low precision. You can also get a precision of 1 by suggesting one presenting complaints that is always expected (if for some reason all documents are labeled with that presenting complaint), but this will result in a very low recall. The F-measure is the harmonic mean of precision and recall^[1]. This measure can also be modified to prioritize either precision over recall, or vice versa. For this experiment, recall is considered to be more important than precision, since missing relevant labels should be avoided in the medical domain. Because recall is more important than precision, the F_4 -measure is chosen. The precision, recall and F-measure are calculated per document. Next, the average

of the precision of all documents is calculated. This is also done for the recall and F-measure of all documents. These averages are then used to evaluate the different parameter settings with each other and to compare the precision, recall and F-measure of the current practice with the measures of the new proposed software system. This is done by comparing the F_4 -measure. Since the current practice has a high recall value, using the F_4 -measure will force the software system to pursue a high recall value as well.

5.2 Data collection

The data collection contains unstructured texts and related presenting complaints, chosen by the triage officer. This data collection is used as ground truth, which means that it is a representation of relevant presenting complaints per unstructured text [1]. The data collection is separated into a development set and a test set. This is done in a 80/20 distribution, 80% of the data collection is used as development set and 20% is used as test set. The test set is not used during development of the software system, but is used to check if the best combination of parameter values are also the best settings for new, unseen, unclassified documents. Because of the limited number of cases in the development set, 4-fold cross-validation is used during development of the software system. To use this method, the development set is split into four sets of equal size. In cross-validation each set is once used as test set and the other sets are used as one combined training set. For example, set 1 is used as test set and the pieces 2, 3 and 4 are used as training set. In the next iteration the sets 1, 3 and 4 are the training set as piece 2 is the test set. This continues until each set has been the test set. 4-fold means that there are four sets and each combination of test set and training sets is used. The isolated test set (which is not the same set as the test sets used in the 4-fold cross-validation) is used to check the found best combination of parameter values. The entire development set is then used as training set.

5.3 Method

The experiment will start by comparing the two query construction methods, OR-query and Unigrams. This is done using cross-validation on the development set. The Fmeasure is calculated for the development set for each nearest neighbor value in the range of 1 till 20. Since all suggested presenting complaints will be presented and the Fmeasure does not consider the ranking of the suggestions, the F-measure of each nearest neighbors value will be the same for both scoring methods, count and score. Next, the two query construction methods are combined with parameter top with value range 1 till 10. Since the top excludes suggesting complaints, also the nearest neighbors value range needs to be expanded. This new range becomes 1 till 100. Also the two scoring methods are compared.

Based on the outcome of the combination of query construction methods, nearest neighbors, scoring methods and top, new ranges will be determined. With the new ranges the combinations will be expanded by adding complaint coverage method min docs. Based on the F-measure F_4 the best combination of parameter values will then be determined.

For the best combination of parameters (query construction method, nearest neighbor value, scoring method and the use of top and/or complaint coverage), the precision, recall and F-measure of the software system using the cross-validated development set will be compared to the measurements of the current practice on the cross-validated development set. Also the precision, recall and F-measure of the software system using the test set will be compared to the measurements of the current practice on the test set. The same is done for the precision and recall of each presenting complaint. By comparing the precision and recall of each presenting complaint, it becomes visible which presenting complaints are missed.

Chapter 6

Results and Analysis

In this chapter the results of the experiment are presented. These results are also analyzed. As previously described, the precision of the current practice is 0.29 and the recall is 0.93, when using the cross-validated development set. This results in a F_4 -measure of 0.75.

6.1 Results

In section 6.1.1, the query construction methods, OR-query and Unigrams, are compared for different nearest neighbors values. The scoring methods and top are added to the comparison in section 6.1.2. In section 6.1.3, a complaint coverage method is also included in the comparison. The query construction methods, nearest neighbors and scoring methods are common modifications for the kNN algorithm. Top and complaint coverage are chosen in order to improve the precision. The precision, recall and F_4 -measure are calculated per document. Each measure is than averaged over all documents.

6.1.1 Query construction & Nearest neighbors

The cross-validated development set is used to compare the two query construction methods, OR-query and Unigrams. The range 1 till 20 is chosen for parameter nearest

		OR-qu	ıery				Unigr	ams	
#	NN	Р	R	F4	#	NN	Р	R	F4
20	1	0.407	0.409	0.406	1	1	0.163	0.839	0.620
19	2	0.382	0.562	0.538	2	2	0.126	0.921	0.601
18	3	0.342	0.652	0.604	3	3	0.106	0.947	0.569
16	4	0.307	0.707	0.637	4	4	0.093	0.962	0.545
11	5	0.274	0.747	0.655	5	5	0.085	0.969	0.525
7	6	0.249	0.781	0.667	6	6	0.077	0.974	0.509
5	7	0.229	0.806	0.673	7	7	0.072	0.979	0.495
3	8	0.214	0.826	0.676	8	8	0.069	0.981	0.484
2	9	0.201	0.843	0.677	9	9	0.066	0.982	0.474
1	10	0.190	0.859	0.677	10	10	0.063	0.984	0.465
4	11	0.179	0.869	0.673	11	11	0.061	0.985	0.458
6	12	0.170	0.879	0.670	12	12	0.059	0.986	0.451
8	13	0.162	0.888	0.666	13	13	0.056	0.987	0.444
9	14	0.155	0.897	0.663	14	14	0.055	0.988	0.439
10	15	0.148	0.904	0.658	15	15	0.053	0.988	0.434
12	16	0.143	0.908	0.653	16	16	0.052	0.989	0.429
13	17	0.138	0.914	0.648	17	17	0.052	0.989	0.426
14	18	0.133	0.919	0.644	18	18	0.051	0.990	0.422
15	19	0.128	0.924	0.640	19	19	0.050	0.990	0.419
17	20	0.125	0.929	0.636	20	20	0.049	0.990	0.415

TABLE 6.1: Top 20 F-measures

neighbors (NN). As shown in figure 6.1 using a combined OR-query gives a higher Fmeasure (F4) than using unigrams. Also, the unigrams method results in a very low precision (P), but a high recall (R). The results are shown in table 6.1.

With NN value 10, the OR-query construction method reaches a F-measure of 0.677. The Unigrams query construction method reaches a F-measure of 0.620, with NN value 1.

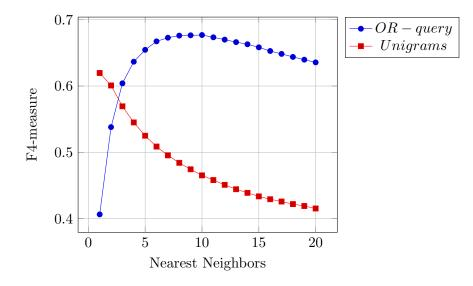


FIGURE 6.1: OR-query vs Unigrams, without top

6.1.2 Top & Scoring method

Next, the two query construction methods are combined with parameter top with value range 1 till 10. Because it is expected that a higher NN value is needed, the range is expanded to 1 till 100. Also, both scoring methods (SM), count and score, are used.

The top 10 results for query construction method Unigrams are shown in table 6.2. The best 38 combinations all contain top value 4. Also the best 170 combinations contain scoring method score. Therefore these values are used for the overview of the F-measure trend of Unigrams. As seen in figure 6.2, the F-measure decreases after NN value 40.

#	NN	SM	Top	Р	R	F4
1	26	Score	4	0.243	0.847	0.731
2	27	Score	4	0.243	0.847	0.731
3	34	Score	4	0.242	0.847	0.730
4	22	Score	4	0.243	0.846	0.730
5	28	Score	4	0.243	0.846	0.730
6	33	Score	4	0.242	0.846	0.730
7	25	Score	4	0.243	0.846	0.730
8	21	Score	4	0.243	0.845	0.729
9	32	Score	4	0.242	0.846	0.729
10	24	Score	4	0.243	0.845	0.729

TABLE 6.2: Top 10 F-measures using Unigrams

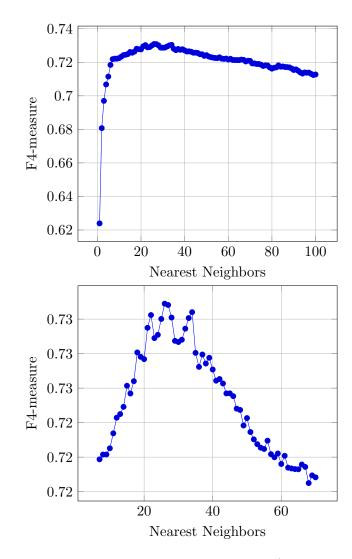


FIGURE 6.2: Unigrams with top 4 and score method (overview and zoom)

The top 10 results for query construction method OR-query are shown in table 6.3. The best 48 combinations all contain top value 4. Also the best 46 combinations contain scoring method score. Therefore these values are also used for the overview of the F-measure trend of OR-query.

As seen in figure 6.3, the F-measure stabilizes after NN value 40. The increase of the F-measure for each additional NN is very small.

Both query construction methods perform best at the same top value (4) and scoring method (score). The similar F-measures are close to each other (Unigrams: 0.731, OR-query: 0.722). However, the NN value needed to reach this F-measure is different for both query construction methods. The Unigrams method needs less than 40 nearest neighbors. After this value the F-measure decreases. The OR-query method needs

#	NN	SM	Top	Р	R	F4
1	94	Score	4	0.239	0.838	0.722
2	95	Score	4	0.239	0.838	0.722
3	96	Score	4	0.239	0.837	0.722
4	89	Score	4	0.239	0.837	0.722
5	99	Score	4	0.239	0.837	0.722
6	100	Score	4	0.239	0.837	0.722
7	97	Score	4	0.239	0.837	0.722
8	90	Score	4	0.239	0.837	0.721
9	91	Score	4	0.238	0.837	0.721
10	92	Score	4	0.238	0.837	0.721

TABLE 6.3: Top 10 F-measures using OR-query

more than 40 nearest neighbors. The F-measure increases very slowly after this value, so choosing a higher value will have a very small influence on the F-measure, but a negative influence on the performance of the system.

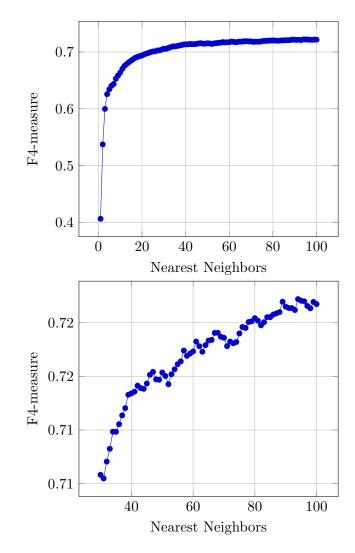


FIGURE 6.3: OR-query with top 4 and score method (overview and zoom)

6.1.3 Complaint Coverage

For the unigrams method, the complaint coverage (CC) method min docs is used to test improvement of the F-measure. The range 1 till 40 is chosen for NN. For CC, the values $\frac{1}{2}$, $\frac{1}{3}$, $\frac{1}{4}$, $\frac{1}{5}$, $\frac{1}{6}$, $\frac{1}{7}$, $\frac{1}{8}$, $\frac{1}{9}$ and $\frac{1}{10}$, relative to the nearest neighbors value, are chosen. Both scoring methods, count and score, are used. The value of top is the range 1 till 7. This because the value 4 seems to be a good value, according to the previous section. The results are shown in table 6.4.

The complaint coverage method min docs is also used to test improvement of the Fmeasure of the OR-query method. The range 40 till 60 is chosen for NN. For CC, the values $\frac{1}{2}$, $\frac{1}{3}$, $\frac{1}{4}$, $\frac{1}{5}$, $\frac{1}{6}$, $\frac{1}{7}$, $\frac{1}{8}$, $\frac{1}{9}$ and $\frac{1}{10}$, relative to the nearest neighbors value, are chosen. Both scoring methods, count and score, are used. The value of top is the range 1 till 10.

				CC			
#	NN	\mathbf{SM}	Top	(1/x)	Precision	Recall	F4
1	36	Score	5	5	0.283	0.858	0.741
2	27	Score	4	4	0.307	0.836	0.741
3	30	Score	4	5	0.297	0.840	0.741
4	35	Score	5	4	0.326	0.837	0.741
5	24	Count	5	4	0.321	0.839	0.741
6	25	Score	5	4	0.310	0.844	0.741
7	24	Score	5	4	0.321	0.839	0.741
8	26	Score	4	4	0.316	0.833	0.741
9	35	Score	6	4	0.321	0.843	0.741
10	30	Score	5	5	0.275	0.861	0.741

TABLE 6.4: Top 10 F-measures using Unigrams and min docs

This range is expanded because the previous range was too small. The results are shown in table 6.5.

				CC			
#	NN	\mathbf{SM}	Top	(1/x)	Precision	Recall	F4
1	44	Count	7	9	0.296	0.833	0.731
2	44	Count	7	10	0.296	0.833	0.731
3	44	Score	7	9	0.296	0.833	0.731
4	44	Score	7	10	0.296	0.833	0.731
5	42	Count	6	9	0.308	0.825	0.731
6	42	Count	6	10	0.308	0.825	0.731
7	44	Count	8	9	0.296	0.833	0.731
8	44	Score	8	9	0.296	0.833	0.731
9	44	Count	8	10	0.296	0.833	0.731
10	44	Score	8	10	0.296	0.833	0.731

TABLE 6.5: Top 10 F-measures using OR-query and min docs

When adding the CC method to the combination of parameters, there is a small difference between the two query construction methods. The Unigrams method reaches a F-measure of 0.741 with NN value 36, scoring method score, top value 5 and CC value $\frac{1}{5}$. The OR-query reaches a lower F-measure of 0.731 with a NN value 44, the scoring method count, the top 7 and CC value of $\frac{1}{9}$. When calculating the minimal documents needed for both query construction methods (NN*CC), the values are different. The number of minimal documents needed for Unigrams is 7, for OR-query only 4.

6.2 Analysis

When no top value is used, high recall and low precision is obtained by the Unigrams method. This is because all found presenting complaints are shown, which is the number of unigrams times the NN value times the number of presenting complaints that is linked to a specific document. Adding a top value improves the F-measure for both query construction methods, since only the most probable presenting complaints are shown. Also the scoring method score seems to perform better then the scoring method count. However, when adding CC method min docs to the combination of parameters, also count is represented in the top 10 F-measures, but score keeps performing better. This CC method increases the F-measure even more for both Unigrams and OR-query, but Unigrams has clearly the better F-measures when using these parameter combinations.

6.2.1 Best combination

As seen in table 6.4 the best nearest neighbors value is 36, obtained by query construction method Unigrams, if also complaint coverage value $\frac{1}{5}$, the scoring method score and top value 5 are chosen. This means that 36 related documents are found per unigram. From the presenting complaints that are linked to these 36 documents only presenting complaints that occur 7 times ($\frac{1}{5}$ of 36) are used to sum the scores of the documents that are linked to these presenting complaints. Finally the list of scores per presenting complaint is ranked and the top 5 presenting complaints are suggested.

By using the F_4 -measure, recall becomes more important than precision. This results in a high value of parameter Top to achieve a high recall value. Having a high value of parameter Top also results in a low precision value, since most of the time suggesting one correct presenting complaint should be sufficient.

The best combination of parameters is used in a system trained on the full development set and tested on the held-out test set. This is done without cross-validation, since the test set contains unseen documents, so this set cannot be used as training data. Also the precision, recall and F-measures of the current practice using both, the development set and the test set, are calculated. For the current practice, cross-validation is also not needed, since keyword scanning is used instead of training data.

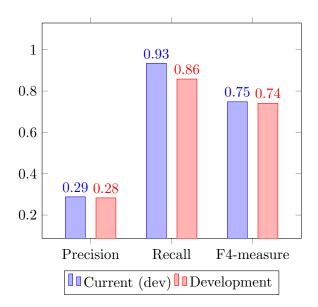


FIGURE 6.4: Comparison of Precision, Recall and F4-measure using the development set

6.2.2 Comparison

	Precision	Recall	F4
Test set	0.275	0.874	0.751
Current practice (dev set)	0.288	0.934	0.748
Current practice (test set)	0.282	0.932	0.742
Development set	0.283	0.858	0.741

TABLE 6.6: Comparing the current practice, development set and test set

As shown in table 6.6 and figures 6.4 and 6.5 the best parameter combination in the software system using the test set has the best F-measure, followed by the current practice. The precision and recall are calculated for each presenting complaint for both the current practice and the software system. This is done in order to determine which presenting complaints are found better and which are found less or not at all, when using the software system. The comparison is done using the development set as shown in the tables 6.7 and 6.8.

As seen in these tables, when using the software system with the development set 8 out of 48 presenting complaints are missed. Nevertheless, 26 presenting complaints are assigned better to the unclassified documents than was done by the current practice. Some presenting complaints show a high increase in precision. This seems to be related to the number of documents describing that presenting complaint (the development

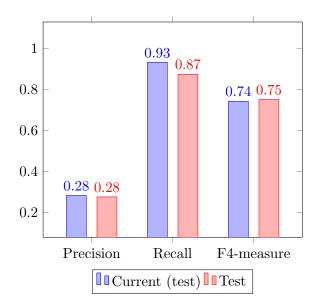


FIGURE 6.5: Comparison of Precision, Recall and F4-measure using the test set

Presenting Complaint	Occ.	$P_{\rm cur}$	$P_{\rm dev}$	%	$R_{\rm cur}$	$R_{\rm dev}$	%
Geslachtsorgaanklachten	3	0.200	0.000	-100	0.333	0.000	-100
Borstontsteking	4	0.002	0.000	-100	1.000	0.000	-100
Corpus alienum	12	0.833	0.000	-100	0.417	0.000	-100
Gebitsklachten	14	0.325	0.167	-49	0.929	0.071	-92
Oorklachten	15	0.178	0.242	36	0.867	0.267	-69
Brandwond	17	0.929	1.000	8	0.765	0.353	-54
Huidklachten	17	0.098	0.000	-100	0.765	0.000	-100
Partus	17	0.151	0.000	-100	0.824	0.000	-100
Buikpijn kind	18	0.015	0.000	-100	0.944	0.000	-100
Rectale klachten	22	0.238	0.500	111	0.864	0.159	-82
Obstipatie	24	0.076	0.000	-100	0.750	0.000	-100
Oogklachten	28	0.141	0.270	92	0.893	0.589	-34
Trauma buik	28	0.009	0.000	-100	0.929	0.000	-100
Vaginaal bloedverlies	31	0.184	0.270	47	0.968	0.484	-50
Keelklachten	33	0.109	0.429	293	0.939	0.636	-32
Urinewegproblemen	33	0.382	0.567	49	0.879	0.258	-71
Ziek kind	39	0.134	0.305	128	0.821	0.321	-61
Hoesten	42	0.296	0.561	89	0.952	0.762	-20
Allergische reactie							
of insectensteek	51	0.056	0.591	956	0.980	0.735	-25
Diarree	55	0.096	0.496	415	0.982	0.627	-36
Koorts volwassene	59	0.200	0.241	20	0.983	0.559	-43
Trauma thorax	61	0.018	0.516	2846	0.885	0.262	-70
Nekklachten	64	0.303	0.311	3	0.984	0.609	-38

TABLE 6.7: Underrepresented presenting complaints in the development set (Occ. = Occurrences in the development dataset)

Presenting Complaint	Occ.	$P_{\rm cur}$	$P_{\rm dev}$	%	R _{cur}	$R_{\rm dev}$	%
Bloedneus	89	0.336	0.230	-31	0.966	0.927	-4
Koorts kind	110	0.166	0.284	70	0.909	0.855	-6
Trauma nek	121	0.043	0.268	524	0.959	0.752	-22
Armklachten	149	0.062	0.199	221	0.993	0.617	-38
Diabetes	171	0.464	0.528	14	0.982	0.863	-12
Rugpijn	173	0.364	0.318	-13	0.960	0.850	-11
Trauma rug	196	0.068	0.321	371	0.985	0.750	-24
Braken	201	0.252	0.248	-1	0.886	0.816	-8
Hoofdpijn	205	0.237	0.423	78	0.927	0.659	-29
Vreemd gedrag of suicidaal	226	0.474	0.380	-20	0.618	0.641	4
Insult	261	0.683	0.531	-22	0.981	0.954	-3
Intoxicatie	269	0.577	0.335	-42	0.866	0.937	8
Wond	284	0.305	0.242	-21	0.852	0.759	-11
Neurologische uitval	286	0.414	0.305	-26	0.850	0.846	0
Wegraking	318	0.272	0.275	1	0.836	0.722	-14
Trauma schedel	324	0.131	0.181	39	0.985	0.889	-10
Beenklachten	332	0.128	0.197	54	0.979	0.839	-14
Hartkloppingen	338	0.545	0.383	-30	0.926	0.917	-1
Trauma aangezicht	464	0.149	0.199	33	0.978	0.933	-5
Kortademig	475	0.451	0.238	-47	0.872	0.917	5
Duizelig	495	0.395	0.441	12	0.939	0.870	-7
Buikpijn volwassene	522	0.421	0.239	-43	0.941	0.962	2
Algehele malaise volwassene	523	0.118	0.178	51	0.946	0.683	-28
Pijn thorax	797	0.508	0.174	-66	0.961	0.990	3
Trauma extremiteit	1110	0.298	0.205	-31	0.968	0.995	3

TABLE 6.8: Represented presenting complaints in the development set (Occ. = Occurrences in the development dataset)

set is a larger set than the test set) or the specificness of the presenting complaints. For example, documents labeled with presenting complaint 'allergic reaction' contain almost always the words 'allergic' or 'allergy'. The recall of each presenting complaint is very high in the current practice. Naturally, this makes it hard to improve the recall of these presenting complaints. Additional to the 8 presenting complaints that are missed, 8 presenting complaints have a recall that is decreased with 50% or more when using the classification software system. These presenting complaints are apparently expected much more than they are suggested. This seems also to be related to size of the development set. Underrepresented presenting complaints are less likely to be suggested, as seen in table 6.7. This problem could be solved by adding documents labeled with these presenting complaints to the training set or use boosting. In case of boosting, if a presenting complaint is found, but underrepresented in the training set this presenting complaint is counted multiple times to give it a change of being selected.

For each presenting complaint the F_4 -measure is calculated, as shown in table 6.9 and table 6.10. 11 presenting complaints perform better and 37 presenting complaints perform less than the current practice. Using the F_4 -measure of each presenting complaint, the macro F4 (non-weighted average over all presenting complaints) and micro F4 (average using the occurrences of the presenting complaint as weight) are calculated, as shown in table 6.11.

Presenting Complaint	Occ.	$F4_{\rm cur}$	$F4_{\rm dev}$	%
Trauma nek	121	0.426	0.680	60
Allergische reactie				
of insectensteek	51	0.497	0.725	46
Trauma rug	196	0.550	0.695	26
Trauma thorax	61	0.226	0.270	19
Koorts kind	110	0.720	0.764	6
Armklachten	149	0.528	0.550	4
Trauma aangezicht	464	0.737	0.766	4
Trauma schedel	324	0.711	0.723	2
Vreemd gedrag of suicidaal	226	0.607	0.616	1
Intoxicatie	269	0.841	0.847	1
Beenklachten	332	0.704	0.704	0

TABLE 6.9: Better performing presenting complaints (Occ. = Occurrences in the development dataset)

Presenting Complaint	Occ.	$F4_{\rm cur}$	$F4_{\rm dev}$	%
Diarree	55	$\frac{\Gamma 4_{\rm cur}}{0.638}$	$\frac{F4_{\rm dev}}{0.618}$	-3
Neurologische uitval	286	0.038	0.018 0.766	-3
Keelklachten	33	0.800	0.700	-4
Insult	261		0.019	-5
		0.956		
Hartkloppingen	338	0.890	0.848	-5 5
Kortademig Trauma extremiteit	$\begin{array}{r} 475\\1110\end{array}$	$\begin{array}{r} 0.826 \\ 0.855 \end{array}$	$\begin{array}{r} 0.785 \\ 0.812 \end{array}$	-5 -5
Duizelig	495	0.869	0.823	-5
Braken	201	0.771	0.719	-7
Buikpijn volwassene	522	0.877	0.816	-7
Bloedneus	89	0.870	0.787	-10
Diabetes	171	0.922	0.832	-10
Hoesten	42	0.843	0.746	-11
Rugpijn	173	0.875	0.774	-12
Wegraking	318	0.746	0.659	-12
Wond	284	0.771	0.674	-13
Algehele malaise volwassene	523	0.669	0.585	-13
Pijn thorax	797	0.913	0.776	-15
Oogklachten	28	0.680	0.551	-19
Hoofdpijn	205	0.791	0.638	-19
Nekklachten	64	0.869	0.577	-34
Koorts volwassene	59	0.799	0.519	-35
Vaginaal bloedverlies	31	0.774	0.462	-40
Ziek kind	39	0.630	0.320	-49
Brandwond	17	0.773	0.367	-53
Oorklachten	15	0.706	0.265	-62
Urinewegproblemen	33	0.816	0.266	-67
Rectale klachten	22	0.748	0.166	-78
Gebitsklachten	14	0.837	0.074	-91
Borstontsteking	4	0.036	0.000	-100
Buikpijn kind	18	0.207	0.000	-100
Corpus alienum	12	0.429	0.000	-100
Geslachtsorgaanklachten	3	0.321	0.000	-100
Huidklachten	17	0.546	0.000	-100
Obstipatie	24	0.492	0.000	-100
Partus	17	0.652	0.000	-100
Trauma buik	28	0.130	0.000	-100
	-			

TABLE 6.10: Less performing presenting complaints (Occ. = Occurrences in the development dataset)

	Cur	Dev	%
Macro F4	0.678	0.523	-23
Micro F4	0.784	0.728	-7

TABLE 6.11: Comparing the macro F4 and micro F4 measures

Chapter 7

Conclusion

The software system does not show a clear improvement as compared to the current practice (shown earlier, in table 6.6). The software system could therefore not replace the current practice yet. However, the software system has the advantage that documents, classified by the software system, can also be reused as training data. Possible misses will be corrected by the triage officer and these corrected cases will be used for future cases. This mean that the software system keeps improving itself. Also, only 5 presenting complaints are shown by the software system, whereas the current practice has a suggestion average of 8 different presenting complaints per triage text. Since the complete triage text is used, similar texts will result in similar suggestions, even if a word that is used as keyword in the current practice is missing. Furthermore, the software system can rank the suggestions by likelihood, whereas the current practice cannot rank its suggestions.

In the next section the answer to the research question is given. After some improvements, described in the section 7.2, the software system could probably replace the current practice.

7.1 Research answers

In order to answer the research question What is the best classification method for medical text classification?, the four questions, defined in chapter 1, need to be answered first.

7.1.1 Characteristics of medical texts

The first question that needs to be answered is: What are the characteristics of medical texts that complicate medical text classification? 10 characteristics of medical texts were found, as described in chapter 2. These characteristics are:

- *Telegraphic style*; no complete sentences are used.
- *Shorthand text*; abbreviations, acronyms and local dialectal shorthand phrases are used.
- *Misspelling*; spelling errors are made. For example, typo's and forgotten whitespaces.
- Special characters; non-alphanumeric characters are used. For example, a medication description '40 mg/d'.
- *Self-made structure*; extra characters are added with the only purpose to create a visible structure in the text. For example, to create a table.
- Synonymy; different words that mean the same.
- Ambiguity; one word with different meanings.
- Negation; negated words or phrases. For example, 'no pain on chest'.
- *Temporality*; this says something about the time in which an event occurs. For example, 'leg trauma three years ago'.
- Event subject identification; another person is mentioned.

Some of these characteristics do occur in the data collection, used in this thesis, as described in table 3.1. Only telegraphic style, shorthand text and negation are found

in more than 35% of the analyzed cases. The characteristic telegraphic style does not complicate medical text classification, since most classification methods do not rely on complete sentences. The characteristic shorthand text will only complicate medical text classification if an abbreviation is little used. Abbreviations like 'pob' (pain on chest) are often used, so these abbreviations will be used as regular words in medical text classification. The use of punctuation in abbreviations (for example 'p.o.b.') does complicate medical text classification. The characteristic negation does complicate medical text classification, since words or phrases are by default not recognized as negated in medical text classification.

7.1.2 Limitations of keyword scanning

The second question that needs to be answered is: What are the limitations of a keyword scanning system for medical text classification? The main limitation of keyword scanning is that not all words in the text are used. Only words that are part of the list of used keywords are recognized. The current practice has one big limitation; keywords are linked to more than two presenting complaints. Since most of the times only one presenting complaint is chosen by the triage officer, suggesting multiple presenting complaints results in a low precision. Also some word combinations are recognized, but also the single words of the word combination are then recognized. Again, this increases the number of suggestions. Furthermore, when a triage officer chooses another presenting complaint than suggested by the keyword scanning system, this is saved by the system, but not used for future triages. When the exact same text is entered for a new triage, the keyword scanning system will still not suggest the presenting complaint that was chosen before by the traige nurse.

7.1.3 Classification methods

The third question that needs to be answered is: What are other classification methods for medical text classification? Since the current practice is using a unsupervised text classification method, keyword scanning, this thesis focuses on supervised text classification methods. Three methods are discussed; k Nearest Neighbors (kNN), Support Vector Machines (SVM) and Naive Bayes (NB). These classification methods are compared on five areas. The first area is the ability to implement multi-label classification. kNN can be extended to support this. Both SVM and NB need to be transformed in order to support multi-label classification. The second area is the support for not mutually exclusive classes. All three classification methods satisfy this area. The third area is the size of the dataset. The used development dataset contains 7,863 cases, which is a relatively small dataset. kNN and NB can handle a small dataset. SVM needs a bigger dataset. The fourth area is modifiability of intermediate results. kNN and NB can be modified to handle intermediate results differently. SVM does not have this property. The fifth and last area is the computational time needed for classification. SVM and NB use trained classifiers, which makes that they need training time but are fast at test time (when previously unseen texts are classified). kNN does not have training time, so the test time is longer. Considering these five areas, kNN is chosen to be used for multi-label text classification. This method works well with the small dataset and intermediate results can be modified to influence the classification outcome.

7.1.4 Variant of classification method

The fourth question that needs to be answered is: Given the best classification method, what variation of this classification method performs best? The best classification method is kNN, as discussed in the previous section. This method does not perform well out of the box, as seen in chapter 6. Some modifications are therefore necessary. These modifications are done via defined parameters, as described in chapter 4. The following five parameters are defined. The first parameter is the Query construction method, which could be implemented by using one big OR-query or split the text in Unigram queries. The second parameter is *Nearest neighbors*, which defines the number of similar documents that are used for classification. The third parameter is the Scoring method. The intermediate results could be scored based on the number of the same presenting complaints or the score of the found documents. The fourth parameter is the Top, which defines the maximum number of different presenting complaints that will be shown. This could be a static value or all different presenting complaints with a minimal averaged document score per presenting complaint. The last parameter is the *Complaint cover*age, which can be implemented by defining a minimal number of the same presenting complaints (called min docs in this thesis) needed in order to count the presenting complaint. Another implementation is a minimal document score that is needed in order to count the presenting complaints labeled to that document. The Query construction

methods OR-query and Unigrams, the Nearest neighbors value, the Scoring methods count and score, the static Top method and the Complaint coverage method min docs were tested for the best value combinations.

7.1.5 Best classification method

The answers to the previous four questions give the answer to the research question **What is the best classification method for medical text classification?** The best classification method is kNN with use of all five defined parameters, specifically Query construction method Unigrams, Nearest neighbors value 36, Scoring method score, static Top value 5 and Complaint coverage implementation min docs with value of $\frac{1}{5}^{\text{th}}$ of the Nearest neighbors value. This gives a similar F_4 -measure value as the current practice, as seen in chapter 6. The software system could be improved more, as discussed in the next section.

7.2 Future work

In this section some improvements to the software system are presented.

Since often only one presenting complaint is chosen, suggesting more than one presenting complaint results in a low precision. Another implementation of the parameter Top could be used, for example a dynamic implementation; Only different presenting complaints with a minimal averaged document score per presenting complaint are suggested. In this way only presenting complaints with a high likelihood will be suggested. This could be 1 presenting complaint in a case and 7 presenting complaints in another case. Also the parameter Complaint coverage could be implemented in another way. For example, an implementation where a minimal document score is needed in order to count the presenting complaints labeled to that document. Instead of Unigrams, also other word n-grams could be used for parameter Query construction method.

The training data does not represent all presenting complaints equally. This is also visible in chapter 6. For future work the dataset used for training could be analyzed to see which presenting complaints are underrepresented. Next, documents containing these presenting complaints as labels should be added to the dataset. Another solution is boosting the underrepresented presenting complaints, so if these presenting complaints are found, they will be counted heavier than other presenting complaints.

The characteristics negation and shorthand text occur often in the dataset used in this thesis. Both characteristics are not used in this thesis, but could improve the precision of the suggestions of the software system. Therefore, these characteristics should be recognized, so shorthand text is replaced by complete text. Negation could be excluded from the results or used as negation in the query (which only suggests document that do not contain the negated word), for example.

Both systems, the current practice and the proposed software system, could be combined into one hybrid system. The text will be entered into both systems. If a presenting complaint is suggested by both systems, it will be suggested to the user. If one of the systems does not suggest any presenting complaints, the presenting complaint suggested by the other system will not be suggested to the user. This will solve the problem of a large number of suggestions by the current practice.

Bibliography

- [1] Christopher D Manning, Prabhakar Raghavan, and Hinrich Schütze. *Introduction to information retrieval*. Cambridge university press Cambridge, 2008.
- [2] Abhimanyu Chopra, Abhinav Prashar, and Chandresh Sain. Natural language processing. International Journal of Technology Enhancements and Emerging Engineering Research, 1(4):131–134, 2013.
- [3] Dolf Trieschnigg. Proof of concept: concept-based biomedical information retrieval. Number 10-176. Centre for Telematics and Information Technology, University of Twente, 2010.
- [4] Charu C Aggarwal and ChengXiang Zhai. A survey of text classification algorithms. In *Mining text data*, pages 163–222. Springer, 2012.
- [5] Stephane M Meystre, Guergana K Savova, Karin C Kipper-Schuler, John F Hurdle, et al. Extracting information from textual documents in the electronic health record: a review of recent research. *Yearb Med Inform*, 35:128–44, 2008.
- [6] Solweig Gerbier, Olga Yarovaya, Quentin Gicquel, Anne-Laure Millet, Veronique Smaldore, Veronique Pagliaroli, Stefan Darmoni, and Marie-Helene Metzger. Evaluation of natural language processing from emergency department computerized medical records for intra-hospital syndromic surveillance. BMC medical informatics and decision making, 11(1):50, 2011.
- [7] Minlie Huang, Aurelie Neveol, and Zhiyong Lu. Recommending mesh terms for annotating biomedical articles. *Journal of the American Medical Informatics Association*, 18(5):660–667, 2011.
- [8] Julio Villena Roman, Sonia Collada Perez, Sara Lana Serrano, and Jose Carlos Gonzalez Cristobal. Hybrid approach combining machine learning and a rule-based

expert system for text categorization. In Twenty-Fourth International FLAIRS Conference. AAAI, 2011.

[9] W Bruce Croft. Knowledge-based and statistical approaches to text retrieval. *IEEE Intelligent Systems*, 8(2):8–12, 1993.